## Copying an Assessment Outline (K-10) - Quick Reference Guide

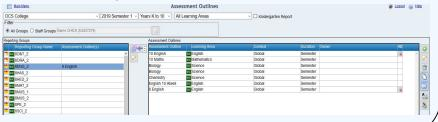
Assessment Outlines can be copied from a previous reporting period or from a different school.

- \* Log into Reporting to Parents
  - \* Click Assessment Outlines



Select the Reporting Period that the assessment outline will be copied to

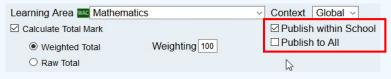
Click on the Copy Assessment Outline icor



**3** \* Select the search parameters that will locate the assessment outline to be copied.

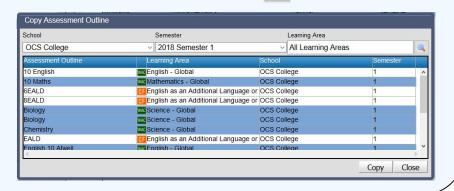


- Only assessment outlines from your school that have the Publish within School option set will be found.
- Only assessment outlines from other schools that have the Publish to All option set will be found.

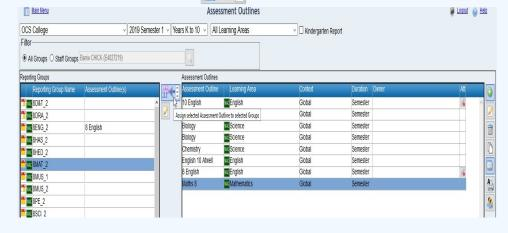


\* Select the required Assessment Outline(s) from the list

\* Click on Copy Assessment Outline



- **5** \* Select the required assessment outline from the Assessment Outlines list
  - \* Select the reporting group(s) from the Reporting Groups list
  - Click on the Assign selected Assessment Outline to selected Groups



- > The assessment outline will be associated with the groups
- Cloned assessment outlines can be edited as usual

