

Embedding media content into Connect

Login to Connect at connect.det.wa.edu.au

Contemporary teaching and learning incorporates the use of multiple media types and modes. Connect enables mainstream media provided online to be easily **embedded** into **Classes** and **Communities**.

Embedding videos into Connect

Audio and video media provides rich and engaging material assisting teachers to begin teaching new and existing concepts. Having that material in learning content alongside other learning resources keeps students focussed and helps teacher scaffold their learning effectively.

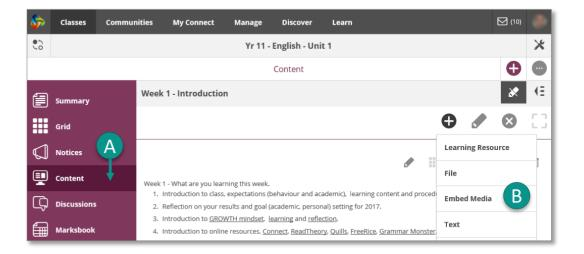
- Adding media content to a section
- Select **Content** on the left. Click the icon to add a digital resource to a section.
- B Embed Media
 Click on the Embed Media menu option.
- Adding a title to your resource

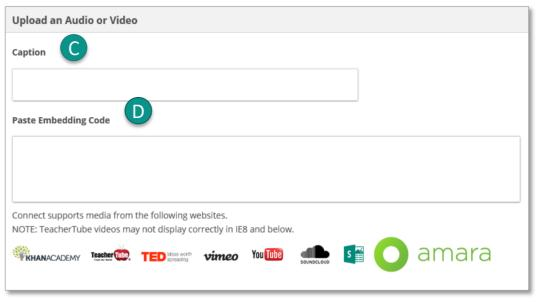
 Enter the name for the media in the Caption text box.

Pasting the Embedding Code

The embedding code must be obtained from the site hosting the media on the web. The following pages show you how to obtain the code, depending upon the media streaming service you are accessing.

NOTE: The icons serve as hyperlinks to the streaming service.











YouTube

YouTube provides billions of video from a wide variety of contributors. There are many educational videos and channels to choose from.

- Access the video in YouTube

 After you have selected the video you want, right click on it whilst it is playing.
- Copy embed code

 Select Copy embed code option. Paste the embedding code into Connect and Click Save.


Vimeo

Vimeo is a video sharing platform that offers high-quality tools for hosting, sharing, and streaming videos.

- Access the video in Vimeo

 Once you have found the video you like, click on the paper aeroplane (share) option.
- Copy embed code

 Copy the **Embed** code and paste it into Connect and click **Save.**











TeacherTube

TeacherTube is a platform for sharing instructional videos and content for teachers and students

A

Access the video in TeacherTube

Once you have selected the video you like, scroll down to the field titled **UPLOADED BY**.

В

Copy embed code

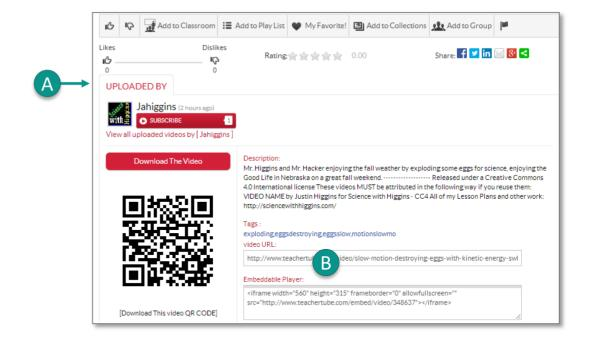
Copy the code from the field titled **Embeddable Player**. Paste the embedding code into Connect. Click **Save**.

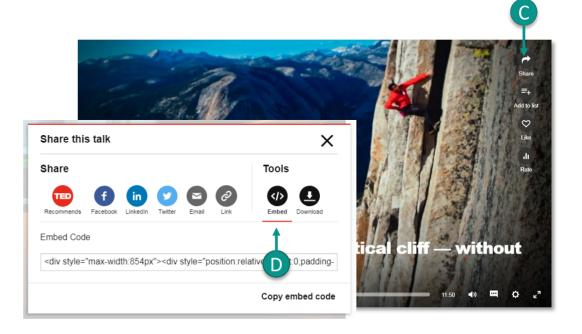
TED

TED Talks are influential videos from expert speakers on education, business, science, tech and creativity.

- Access the video in TED Talk
 Click the Share icon.
- Copy embed code

 Select Embed. Copy the Embed Code and paste it into Connectand click Save.











Swav

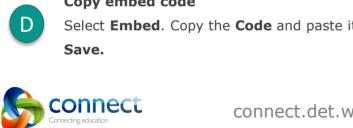
SoundCloud

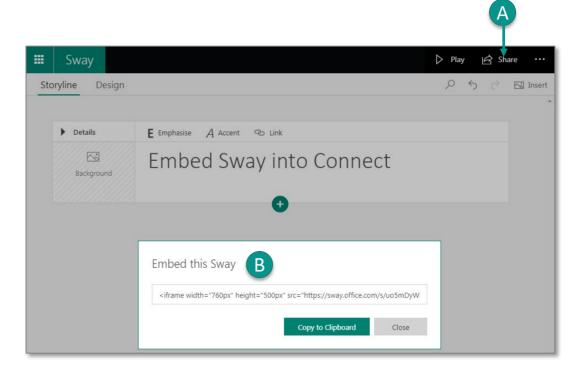
Sway is a new presentation offering from Microsoft. Sways are easy to create, share and embed.

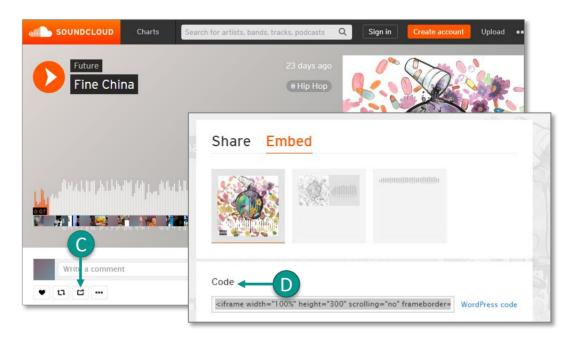
- **Access Swav** Once your Sway is complete, click the **Share** icon. Select **Get** embed code.
- Copy embed code Copy the embedding code and paste it into Connect. Click Save.

SoundCloud is a music and podcast streaming platform that lets you listen to millions of songs from around the world, or upload your own.

- Access the audio in SoundCloud Select the audio media that you like and click the **Share** icon.
- Copy embed code Select **Embed**. Copy the **Code** and paste it into Connect. Click Save.











Amara

Amara is a web-based tool that enables you to create captions for videos that are hosted on sites like YouTube, Vimeo and Wikimedia. Some content can be embedded from Amara and other from YouTube only (see instructions on page 3).



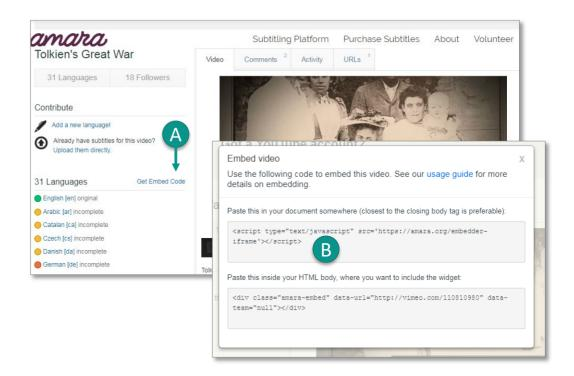
Access Amara

Once you have selected the captioned video you like from the left, select **Get Embed Code**.



Copy embed code

Copy the embedding code and paste it into Connect. Click **Save**.



Khan Academy

Thousands of videos, hosted by experts targeting specific learning areas and ear levels are available from Khan Academy.



Access the video in Khan Academy

Browse the curriculum to find the video that you like and right click on the video while in play.



Copy embed code

Select **Copy embed code** option. Paste the embedding code into Connect. Click **Save**.



